



Welcome to the world of Concorde luxury motorhomes.

Let yourself be inspired by the unique Concorde class. With unusual design, many innovations and the associated high quality, we create the values that provide you the customer with wonderful experiences, unforgettable memories and moments that are in a class of their own.

The energy and passion that our employees put into producing our vehicles is reflected in your motorhome. Our many years of experience and dedication guide us to our goal of making your dreams come true.

Michael Schmitt Managing Director of Concorde Reisemobile GmbH



CONTENTS

CONCORDE 6

THE CONCORDE CLASS 8

MODEL RANGE 10

THE CONCORDE FAMILY 78

CREDO	SERIES HIGHLIGHTS INTERIOR FLOOR PLAN	12 14 18
CARVER	SERIES HIGHLIGHTS INTERIOR FLOOR PLAN	20 22 26
CHARISMA	SERIES HIGHLIGHTS INTERIOR FLOOR PLAN	28 30 34
CRUISER DAILY	SERIES HIGHLIGHTS INTERIOR FLOOR PLAN	36 38 42
CRUISER ATEGO	SERIES HIGHLIGHTS INTERIOR FLOOR PLAN	44 46 50
LINER	SERIES HIGHLIGHTS INTERIOR FLOOR PLAN	52 54 58
CENTURION	SERIES HIGHLIGHTS INTERIOR FLOOR PLAN	64 70 74

"WE ARE PASSIONATE ABOUT MOTORHOMES" FOR MORE THAN 40 YEARS



Our success story began in 1981. The many years of experience make us pioneers in this industry. Concorde has been based in Schlüsselfeld-Aschbach (Germany) for more than 28 years and, thanks to a committed management team that has experience in the industry, has developed there into an attractive location with a state-of-the-art motorhome production facility.


Around 400 exclusive, in some cases highly customized, luxury motorhomes leave our factory every year. The precisely balanced combination of individual craftsmanship and precision technology is a key factor in the production of our vehicles.

Our motorhomes are often referred to as land yachts, thereby elevating them to absolute premium products brimming with innovation, precision and passion.



EXPERIENCE QUALITY.

Over its more than 40-year history, Concorde Reisemobile has developed from a pioneer of German motorhome construction into an innovation driver in luxury motorhome production.



Our unique and exclusive Concorde space and light concept or the phenomenal Concorde storage space concept together with the ergonomic cockpit design create an unmistakable wellness experience.



THE CONCORDE CLASS.



Our own innovations with extraordinary functionality combined with excellent design catapult our motorhomes into the premier league of the luxury sector.



The appearance and workmanship characterized by top manufacturing quality and exquisite materials and furnishings maximise sustainability and retain value.





CREDO

CLIMB ABOARD THE CONCORDE CLASS

Traditionally, the Concorde Credo has always been the entry-level motorhome of the Concorde class.

It's obvious at first glance that the Credo is a true Concorde. The large bus mirrors, the bus windscreen wipers and the optional exterior design in Centurion style are unmistakable elements of the Concorde DNA. The frameless and flush-mounted side windows in the driver's cab are particular quality features of the Credo.





The wellness oasis with separate toilet room offers them a spacious area for their personal refreshment. Two doors separate it from the bedroom and living room.



The coach-style rear-view mirrors, which are elegant and ensure optimum visibility, increase active safety while driving and, above all, when manoeuvring.





A remote control, which is integrated in the ignition key of the basic vehicle, automatically locks and unlocks the entrance door.



Highlights



The steering wheel, which is easy to remove and attach, provides a significant increase in comfort, freedom of movement and safety with its functionality optimised by Concorde.













CONCORDE DNA - VISIBLE AT FIRST GLANCE

Of course, our motorhomes impress at second glance too. For example the living room in the Concorde Credo. A bright, friendly living environment and the decorative, upholstery and carpet fabrics are all perfectly matched to the furnishings. Alternating convex and concave surfaces and the "Concorde One Level Concept" create a continuous spatial impression from the driver's cab all the way to the bedroom.

The kitchen is a clear statement of quality and function in Credo. With its three-flame cooker, single-lever mixer tap, perfectly integrated sink, kitchen waste container or multifunctional hanging rail, the large kitchen of the Credo models sets standards in its class, both in ergonomics and in design and function.

Interior




Learn about the large selection of furniture front panels and seating group variants with their leathers and fabrics.



THE LUXURIOUS WELLNESS EXPERIENCE

You enjoy a refreshing start to your day? No problem. The bathroom in the Concorde Credo models also provides plenty of space. By closing the doors to the living room and bedroom, the separate shower and toilet are instantly transformed into a spacious bathroom with dressing room.

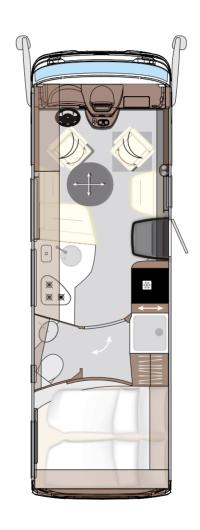
To help you relax after a busy day, our designers have really thought of everything in the sleeping space of the Concorde Credo models. Apart from the generously proportioned bed, there is also the Concorde sleeping system: A perfect combination of comfortable mattress with spring base which ensures a particularly peaceful and restful sleep.







741 HI

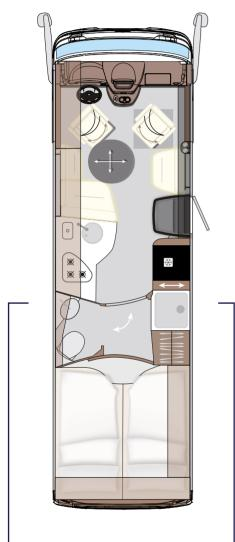


Iveco Daily	BASIC VEHICLE
7490	OVERALL LENGTH (mm)
2330	OVERALL WIDTH (mm)
3210	OVERALL HEIGHT (mm)
5200	MAXIMUM TECHNICALLY-AUTHORISED GROSS VEHICLE WEIGHT (kg)
1115	PAYLOAD (kg)

791 LI

791 MI

840 LI



Iveco Daily

7990

2330

3210

5200

1015



Iveco Daily

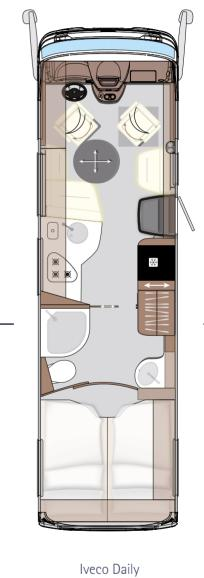
7990

2330

3210

5200

1015



8490

2330

3210

5200

935



LUXURY MADE EASY

The Carver makes mobile luxury easy.

With its Concorde-typical exterior design, the Carver visually conveys a certain lightness in spite of its voluminous appearance.

In fact, the Carver reduces its weight through the intelligent use of materials. Despite its material lightness, the vehicle features a plethora of innovative technology, tried-and-tested functionality and a high degree of winter hardiness.





Two aluminium frames in the Charisma's double floor ensure an extremely stable "basement construction" by connecting the auxiliary frame with the living area floor, creating a solid box. This clever construction means that furniture and wall constructions remain firmly connected in the long run.



The elegant and functional aluminium front blind provides the required privacy and protects against unwanted sunlight.





Even mobile homes need a sound foundation. This is ensured by sturdy machine screws that sturdily secure the bottom floor of the chassis.



Highlights



The heated double floor with substantial interior height offers a generous amount of storage space and is easily accessible through the large storage space flaps, which can be rotated by 180°.











STYLISH AND FUNCTIONAL

The kitchen is among the highlights of the Carver. The ergonomic kitchen ensemble with mineral kitchen worktop, stainless-steel hob and stainless-steel sink as well as the typical household accessories has been thought out by us down to the last detail and is combined with optimum room usage and exemplary equipment.

The living room provides a perfect combination of functionality and comfort with ergonomically shaped seating group and a lightweight furniture concept with a range of design variants.

Interior




Learn about the large selection of furniture front panels and seating group variants with their leathers and fabrics.









OASES OF WELL-BEING AND RELAXATION

Not only the Carver has a smart appearance, so too do its owners. Ensuring this is the spacious bathroom with its separate shower, toilet, washbasin, numerous storage areas as well as a large wardrobe. Hygiene, cleanliness and visible care are apparent not only in the "all-round" mirrors.

For external care of the body to continue, the sleeping area offers maximum comfort. A special spring base, comfortable cold-foam mattresses as well as cushioned headrests ensure relaxing and healthy sleep.

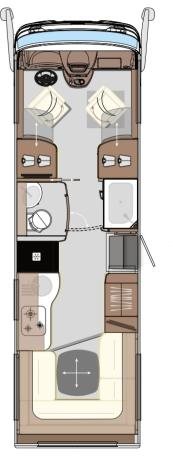




790 L 791 RL



Iveco Daily	BASIC VEHICLE
7990	OVERALL LENGTH (mm)
2400	OVERALL WIDTH (mm)
3460	OVERALL HEIGHT (mm)
6500	MAXIMUM TECHNICALLY-AUTHORISED GROSS VEHICLE WEIGHT (kg)
1245	PAYLOAD (kg)



Iveco Daily
8085
2400
3460
6500
1320

850 L

890 RRL

920 G



Iveco Daily

8590

2400

3460

6500

1220



Iveco Daily

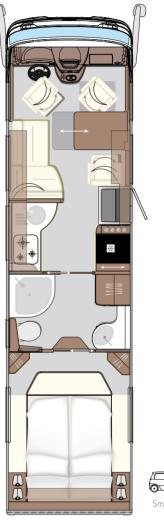
9085

2400

3460

7200

1755





Iveco Daily

9450

2400

3460

7490

1905

THE CLASSIC

The classic among the land yachts.

The Charisma stands for all of the values Concorde represents with its company philosophy: innovation, quality and passion. Demonstrated by state-of-the-art and innovative vehicle technology, luxurious and practically oriented equipment as well as artisanal passion and material quality.

The current generation embodies progressive design, intelligent technology and uncompromising comfort and is a leader in style and exemplary for luxury motorhomes, also known as land yachts.





Storage space "en masse": Through the optimum utilization of the storage resources on board, it has been possible to create space for drawers, cabinets and work surfaces despite the limited space availability.



The dashboard is ergonomically designed so that the driver always has the essential vehicle data in sight and can easily reach all function switches and levers.





The multifunctional adjustable hot water heating system creates three different warm areas which can be heated separately from each other. The two-circuit underfloor heating enables separate control of living room and bathroom.



Highlights



The double floor offers an optimal throughloading capacity over the entire vehicle width, for skis, surfboards or other boards and bulky objects in general.













LIVING ENVIRONMENT AND KITCHEN STU

The living room as a living environment. Depending on the model: with bar version or a fifth seating place as a generously dimensioned lounge version, equipped to a high standard and unbelievably comfortable. The integrable driver's seat and passenger's seat offer additional living space.

The kitchen — a studio par excellence. Extendable pull-out pantries with plenty of storage space. High-quality kitchen appliances, a spacious refrigerator, the stainless-steel hob and integrated stainless-steel sink in the ergonomic mineral worktop convey a kitchen studio atmosphere.

Interior



Learn about the large selection of furniture front panels and seating group variants with their leathers and fabrics.



WELLNESS OASIS AND RELAXATION CENTRE

The bathroom — a wellness oasis! Tastefully furnished, it spans the entire width of the vehicle and has a spacious feeling. High-quality stainless-steel fittings, sink and shower basin made of artificial stone convey an exclusive wellness atmosphere.

The bedroom — a centre of relaxation! The high-quality Concorde sleep system with deluxe mattress and sturdy spring base ensures maximum comfort; the substantial bed dimensions provide a feeling of total relaxation.







860 LI



Iveco Daily	BASIC VEHICLE
8770	OVERALL LENGTH (mm)
2420	OVERALL WIDTH (mm)
3540	OVERALL HEIGHT (mm)
6500	MAXIMUM TECHNICALLY-AUTHORISED GROSS VEHICLE WEIGHT (kg)
1035	PAYLOAD (kg)

910 LI

910 MI



Iveco Daily

9270

2420

3540

6500

825



Iveco Daily

9270

2420

3540

6500


825

DAILY

THE ALL-ROUNDERS


The perfect combination of mobility, size and performance.

The Cruiser represents the alcove tradition at Concorde. Proven technology and comfortable equipment are the result of many years of experience in motorhome construction. While the smaller models on an Iveco chassis are especially attractive to a casual clientele, the larger models stand for substantial spaciousness, high payload and impressive performance.





Heavy equipment strongly strains the garage floor. The aluminium checker plate ensures permanent protection, regardless of what you are transporting!



Thanks to the specially insulated and separately heatable cabin layout, the Cruiser models are ideally suited to winter use.





A stable pipe system, i.e. no flexible hoses, offers water pressure and supply just like at home. Smooth pipe walls prevent deposits and ensure excellent hygiene.



Highlights



The heatable double floor with enormous internal height offers generous storage space. Storage space flaps that swivel 180° make loading bulky objects easy.













SPECIALITIES OF THE HOUSE

With the separate sleeping space in the alcove, the remainder of the floor plan and especially the living and kitchen areas have particular importance. At Concorde, kitchens are a speciality of the house. Every corner is utilized with an intelligent storage space system. Function and design are exemplary. The technical equipment satisfies even kitchen professionals. The living area, with Concorde's round seating group at the rear, offers fantastic impressions and views. Ergonomically optimized seating and living-room furniture convey an unparalleled atmosphere.

Interior



Learn about the large selection of furniture front panels and seating group variants with their leathers and fabrics.



THE OASES OF WELL-BEING

The bathroom and sleeping area are perfect places of retreat to recharge body and soul. Spacious shower, extensive washbasin, comfortable toilet and a walk-in wardrobe are an optimum ensemble for daily body care.

Comfortable twin beds with convenient access via sliding steps as well as a substantial height with headroom in the alcove offer an oasis of tranquility for restful sleep.







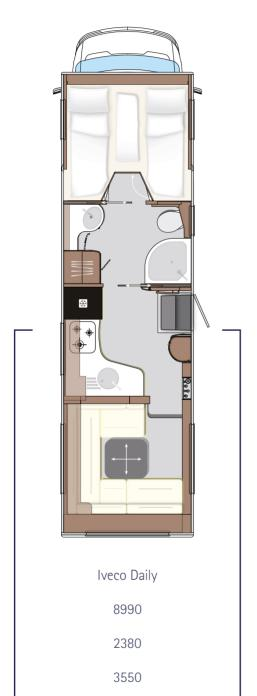
791 RL



Iveco Daily	BASIC VEHICLE
7990	OVERALL LENGTH (mm)
2380	OVERALL WIDTH (mm)
3550	OVERALL HEIGHT (mm)
6500	MAXIMUM TECHNICALLY-AUTHORISED GROSS VEHICLE WEIGHT (kg)
1630	PAYLOAD (kg)

890 RRL

891 L



7000

1870



Iveco Daily

8990

2380

3550

7000

1870

ATEGO

THE POWER PACK

The Cruiser on Atego impresses with its rear-wheel drive, unbridled power and the highest level of functionality. A high seat position provides optimum all-round visibility for a safe and enjoyable driving experience. It is a winterproof alcove of the luxury class which – with a special sense of space, substantial size and payload as well as an extremely high level of performance – ensures uninhibited mobility. Four especially comfortable beds and an intelligent storage space concept offer plenty of room for people and materials alike.





The integrated awning perfectly blends into the vehicle body both visually and aerodynamically. As an almost invisible accessory, it does an excellent job of providing plenty of shade.



The reclining chair – an additional piece of furniture with relaxing recliner/seat function – complements the existing range of comfortable seating.





The multifunctional adjustable hot water heating system creates three different warm areas which can be heated separately from each other. By means of a thermostatic valve, the temperature of the living room, wellness area a sleeping space can be independently controlled. The two-circuit underfloor heating enables separate control of living room and bathroom.





The on-board 230 V power supply in the standard version is ensured by two gel batteries with a total capacity of 340 Ah and a sinus inverter (1600 W continuous output and 3000 W peak output).











LIVE LIKE AT HOME

The living room in the rear is designed as a spacious living space with high-quality seating as well as visually and functionally designed furnishings for an exclusive atmosphere. The kitchen impresses with an ingenious storage system, with optimum, model-dependent equipment such as a three-burner stove, single-lever mixer tap, stainless steel kitchen sink, refrigerator, oven and microwave.

Interior



Learn about the large selection of furniture front panels and seating group variants with their leathers and fabrics.






CRUISER DAILY

LINER

CENTURION





OASES OF WELL-BEING AND TRANQUILLITY

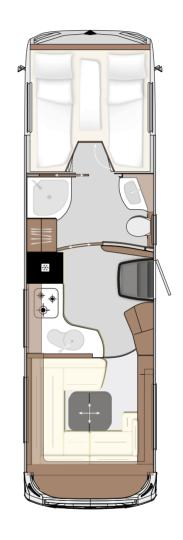
The premium and spacious bathroom with shower and toilet as well as large washbasin with storage areas is tailored perfectly to meet your body care requirements. The underfloor heating completes the circle of all-round well-being.

The alcove double bed ensures peaceful and restful sleep with a luxury mattress system and high head clearance. Alcove side windows and skylights convey the atmosphere of a quiet oasis with heavenly view.





890 RLA



MB Atego	BASIC VEHICLE
8985	OVERALL LENGTH (mm)
2500	OVERALL WIDTH (mm)
3860	OVERALL HEIGHT (mm)
11990	MAXIMUM TECHNICALLY-AUTHORISED GROSS VEHICLE WEIGHT (kg)
3485	PAYLOAD (kg)

950 LSA



PREMIUM LUXURY ACROSS THE ENTIRE LINE

Concorde Liners are in a class of their own. Exceptional high-end furnishings and maximum use of space are perfectly combined with one another here.

This class is paired with impressive mass. Based on the Mercedes-Benz Atego with 299 hp output or the Mercedes-Benz Actros with up to 450 hp output, this premium vehicle, with a gross vehicle weight of more than 12 tonnes, a length of up to 11.50 m and width of nearly 2.50 meters, moves majestically along roads and through the countryside.





Light creates atmosphere. Indirect lighting in the canopy illuminates the furniture and makes the wood shine, even at floor level thanks to the dimmable LED lighting in the skirting boards.



The active dashboard surrounds the driver with ergonomic curves. The monitors positioned on either side of the steering wheel are easily visible and the function switches and levers are within optimum reach.





The multifunctional adjustable hot water heating system creates four different warm areas which can be heated separately from each other. By means of a thermostatic valve, the temperature of the driver's cab, living room, wellness area and sleeping space can be independently controlled. The two-circuit underfloor heating enables separate control of living room and bathroom.



Highlights





The emergency brake assistant and the

lane departure warning system provided

as standard ensure your safety. The radar

system of the emergency brake assistant

detects obstacles and intervenes if there is

no driver activity. The camera of the lane

departure warning system helps the driver

stay in lane.











LIVING ENVIRONMENT AND KITCHEN STUDIO


Liners are characterized by stylistically confident furnishings and features. The finest materials and best workmanship as well as a model-dependent and individually selectable furnishings give personal and exclusive taste free rein. A special flooring in yacht-style look and with best ratings for walking comfort round out the tasteful ensemble.

The U-shaped kitchen impresses with typical, high-quality household kitchen appliances, very spacious cabinets and drawers as well as generous work surfaces. In addition to an optimally balanced functionality, attention is also given here to an exclusive design.

Interior



Learn about the large selection of furniture front panels and seating group variants with their leathers and fabrics.



WELLNESS OASIS AND RELAXATION CENTRE

The bathroom with 5-star ambience. Tastefully furnished with spacious feeling. High-quality stainless-steel fittings and sink made of artificial stone convey an exclusive wellness atmosphere.

The bedroom as a centre of relaxation. In the generously dimensioned rear bedroom, the high-quality Concorde sleeping system with comfortable cold-foam mattress and stable spring base ensures maximum comfort. The substantial dimensions of the queen-size bed or twin-bed variant create a feeling of total relaxation. This is true for the optional pull-down bed as well.







940 LSI



MB Atego	BASIC VEHICLE
9485	OVERALL LENGTH (mm)
2500	OVERALL WIDTH (mm)
3780	OVERALL HEIGHT (mm)
11990	MAXIMUM TECHNICALLY-AUTHORISED GROSS VEHICLE WEIGHT (kg)
3150	PAYLOAD (kg)

945 LSI

940 MI

945 MI



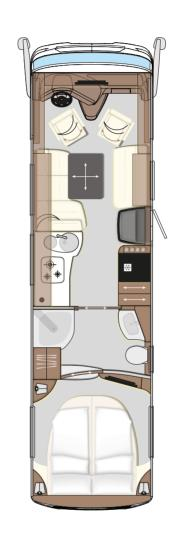
9485

2500

3780

11990

3150



MB Atego

9485

2500

3780

11990

3150



9485

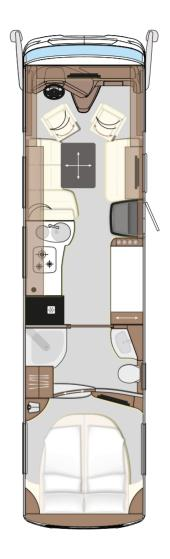
2500

3780

11990



996 MI

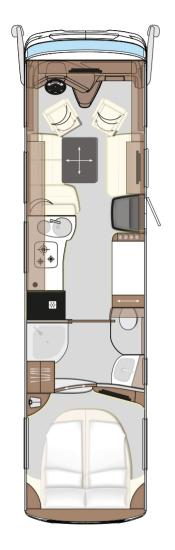


MB Atego	BASIC VEHICLE
9985	OVERALL LENGTH (mm)
2500	OVERALL WIDTH (mm)
3780	OVERALL HEIGHT (mm)
11990	MAXIMUM TECHNICALLY-AUTHORISED GROSS VEHICLE WEIGHT (kg)
2850	PAYLOAD (kg)

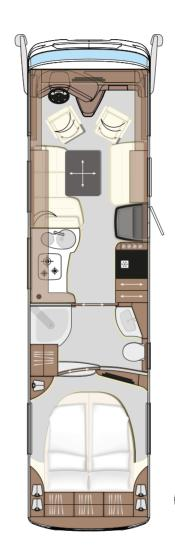
995 MI

990 GI

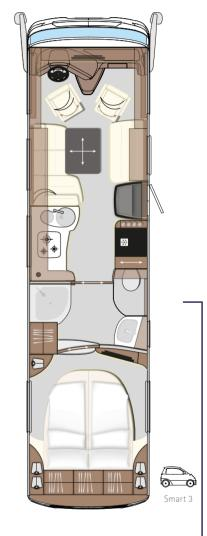
995 GI



MB Atego
9985
2500
3780
11990
2850



MB Atego	MB Actros
9985	10065
2500	2500
3780	3850
11990	18000
2760	6260



MB Atego	MB Actros
9985	10065
2500	2500
3780	3850
11990	18000
2760	6260

Technical data

1090 GI



MB Actros	MB Atego	BASIC VEHICLE
11065	10985	OVERALL LENGTH (mm)
2500	2500	OVERALL WIDTH (mm)
3850	3780	OVERALL HEIGHT (mm)
18000	15000	MAXIMUM TECHNICALLY-AUTHORISED GROSS VEHICLE WEIGHT (kg)
6050	5560	PAYLOAD (kg)

1095 GI



MB Atego	MB Actros
10985	11065
2500	2500
3780	3850
15000	18000
5560	6050

1090 GIO



MB Atego	MB Actros
10985	11065
2500	2500
3780	3850
15000	18000
5750	6240

^{*} Multivariable garage for passenger cars up to 4.30 m in length and a maximum weight of 1,400 kg. Individual check necessary.

THE MEASURE OF ALL THINGS

The absolute high-end motorhome is called Centurion. These vehicles, as partially integrated or integrated version, combine everything that deserves the label of luxury and are the result of years of successful experience and development.

Comfort on the highest level, technology of the highest standard, innovation in all areas and unique design and styling all go to make this vehicle our masterpiece.





The technical masterpiece expands the living area and kitchen at the touch of a button, creating a room divider and a "star-worthy" workplace thanks to the extendable worktop. The Havana lounge with relax function is a novelty and brings unimagined relaxation and comfort to the motorhome.



An aluminium frame in the Centurion's double floor ensures an extremely stable "basement construction" by connecting the auxiliary frame with the living area floor, creating a solid box.

This clever construction means that furniture and wall constructions remain firmly connected in the long run.





Concorde lift-up system not only a technical highlight. This rear garage door is raised hydraulically.



Highlights



The hydraulic cylinders of the lift prop system are mounted on load-bearing outriggers which increase the span by approx. 90 cm and thus ensure a more stable stand.











IMPOSING APPEARANCE AND PURE LUXURY

Be inspired by our partially integrated model, which owing to its striking original driver's cab with wide-beam bar and four headlights as well as air horns mounted on the left and right, is an impressive sight.

The draped bus flaps give the vehicle a harmonious overall appearance, while the electronic locks and gas pressure absorbers are safely located in the protected area of the double floor. Thanks to the aluminium hinge strips with rubber core on which the flaps are mounted, no water can penetrate between the side wall and flap when the flap is open.

An absolute technical masterpiece is the living area with kitchen, which can be extended at the push of a button – thanks to the slide-out. The Havanna lounge provides you with an unexpected level of relaxation and comfort in your motorhome. The monoblock outdoor staircase with large, illuminated steps and a stainless steel handrail ensures absolute safety when boarding.






TECHNICAL REFINEMENTS FOR MORE SAFETY AND COMFORT

A technical highlight and unique feature is the Concorde lift-up system. With this patented hydraulic system, the door is automatically raised or lowered and securely locked at the push of a button.

Our striking spoiler, which contains an integrated camera for the bird's eye view system, ensures a clear rear view when manoeuvring. In the dark, the integrated rear lights provide plenty of light.

In addition, our optional mirror cameras for integrated and partially integrated models have displays mounted on the A-pillars which ensure the necessary visibility to the rear.















LUXURY AND COMFORT – THE MOBILE LIVING EXPERIENCE

The living area with Havanna lounge and recliner chair, exclusive leather upholstery, practical table construction and multimedia equipment meets the highest standards.

Adjacent, and in the same style and of a similarly high standard, is the kitchen. Breathtaking styling, optimum space and comfort features similar to what you would find at home once again leave nothing to be desired.

Interior











AN ELDORADO FOR WELL-BEING AND TRANQUILLITY

The ambience of the Centurion bathroom is nearly indescribable. Generous floor plan with unbelievable storage space, unique rainforest shower, comfortable toilet and a functional washbasin are perfectly presented visually by large mirror surfaces and LED spots, creating a distinctive spatial impression.

The sleeping area is a fairytale oasis of tranquillity. The ensemble of designer furniture, perfect room illumination and a queen-size bed with respectable outer dimensions as well as perfect relaxation quality thanks to optimum mattress selection deserve the label of dreamlike.





1160 GSI





MB Actros	BASIC VEHICLE
11730	OVERALL LENGTH (mm)
2500	OVERALL WIDTH (mm)
3850	OVERALL HEIGHT (mm)
18000	MAXIMUM TECHNICALLY-AUTHORISED GROSS VEHICLE WEIGHT (kg)
2854	PAYLOAD (kg)

1165 GSI

1200 GSI





MB Actros

11730

2500

3850

18000

2854





Mini Cooper SD



MB Actros

12000

3850

18000

2500

2700



1205 GSI

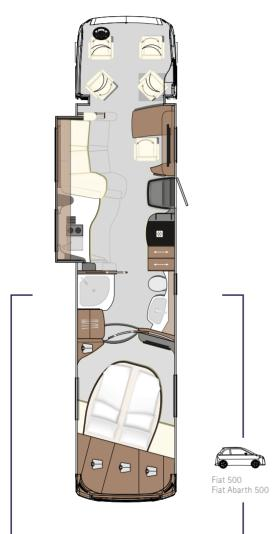




MB Actros	BASIC VEHICLE
12000	OVERALL LENGTH (mm)
2500	OVERALL WIDTH (mm)
3850	OVERALL HEIGHT (mm)
22000	MAXIMUM TECHNICALLY-AUTHORISED GROSS VEHICLE WEIGHT (kg)
5414	PAYLOAD (kg)

1200 GST

1205 GST



MB Actros

12000

2500

3850

22000

5414





MB Actros

12000

2500

3850

22000

5414

THE CONCORDE FAMILY



During the year, we hold various events in Aschbach where the focus is on family togetherness. For us, a Concorde gathering means: Meeting up with friends, enjoying regional delicacies together, exchanging experiences and stories in a pleasant atmosphere where owners of other motorhome brands also always feel welcome and at ease.

Our guided tours too are always met with great enthusiasm because they provide a wonderful opportunity to go on short daytrips with friends and discover new things, to enjoy delicious meals or to explore outstanding landscapes and places of interest.







The well-prepared trips, which are conducted by foreign-language tour guides, give newcomers in particular the chance to get to know the Concorde family and the various vehicle models.

The 15 Concorde brand clubs organise joint gatherings and trips independently of each other. Anyone interested can plan their own gathering and also invite friends to come along to the event.

Our Concorde community members have an extremely diverse range of interests. But what connects us all is our love and passion for the Concorde brand.

For example, classic car fans meet up with people actively involved in car or motorcycle racing or with diving enthusiasts to talk and celebrate together. Owing to the sports activities, we have in the past been able to attract excellent cooperation partners who themselves are enthusiastic participants at the events.

It's easy to see why: Everyone finds their place and receives a warm welcome in our big, happy Concorde family.









Concorde Reisemobile GmbH
Concorde-Straße 2-4 · D-96132 Schlüsselfeld-Aschbach (Germany)
Phone +49 (0) 9555 9225-0 · Fax +49 (0) 9555 9225-44
Internet: www.concorde.eu · E-mail: info@concorde.eu

All information and figures apply for Concorde motorhomes from model year 2023. Model programmes, technical data and equipment features can differ from country to country. The design is based on StVO (German Road Traffic Act) and StVZO (German Road Traffic Licensing Regulations). We reserve the right to make changes, even without advance notice. Your Concorde dealer would be happy to give you current information. Please note that vehicles with special equipment are pictured which can deviate from the scope of delivery and standard equipment.